# State of the State Survey Spring 2011

# MOOD TURNS SOUR ON ECONOMY/LEADERSHIP

# State of the State Survey Spring 2011

Charles L. Ballard
Professor, Department of Economics
Director, State of the State Survey

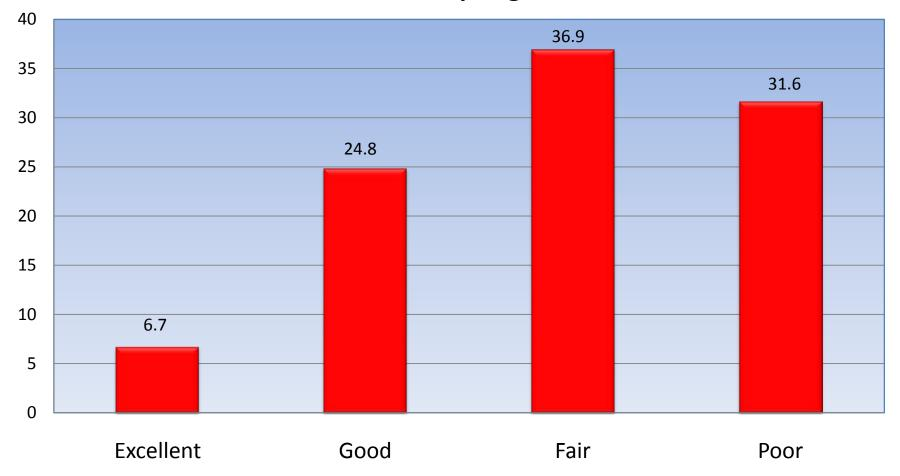
Institute for Public Policy and Social Research ballard@msu.edu 517-353-2961

#### **About SOSS Wave 59**

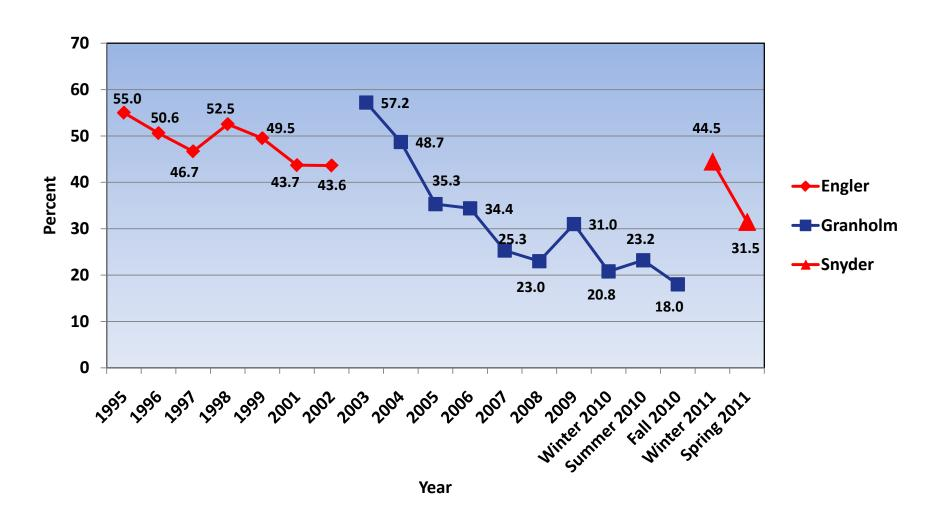
947 Interviews Completed May 13, 2011 to July 7, 2011 Margin of Error: <u>+</u> 3.2%

# In the second survey of the Snyder Administration, Governor Snyder's approval ratings dropped significantly.

## Michigan Residents' Ratings of Governor Snyder's Performance, Spring 2011

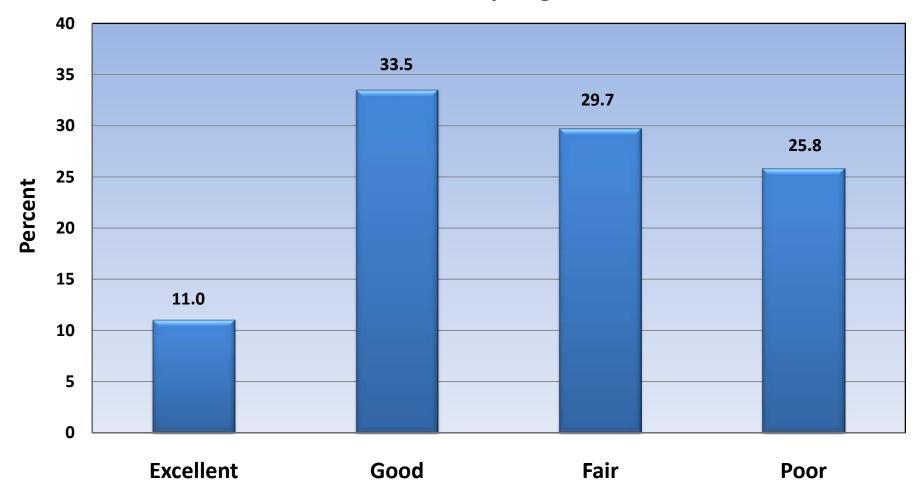


#### Percentage of Michigan Residents Rating Performance of Governors as "Excellent" or "Good," 1995-2011

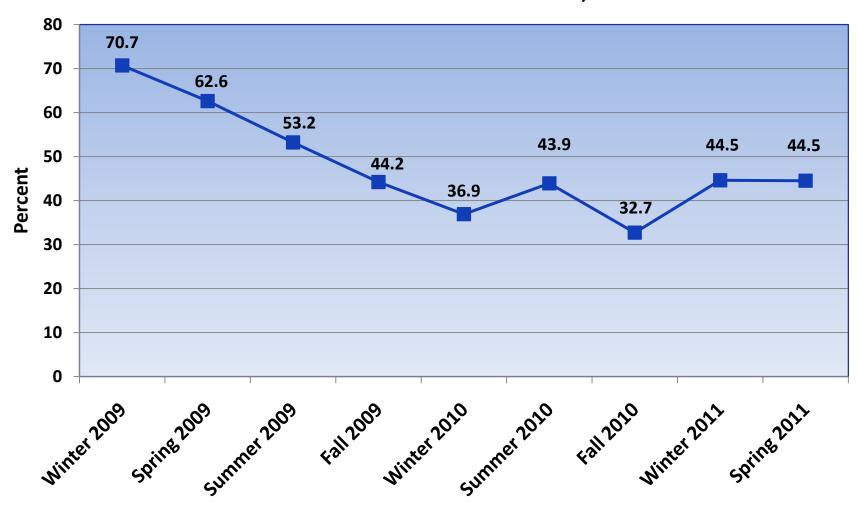


# After falling steadily in his first year in office, President Obama's ratings have stabilized.

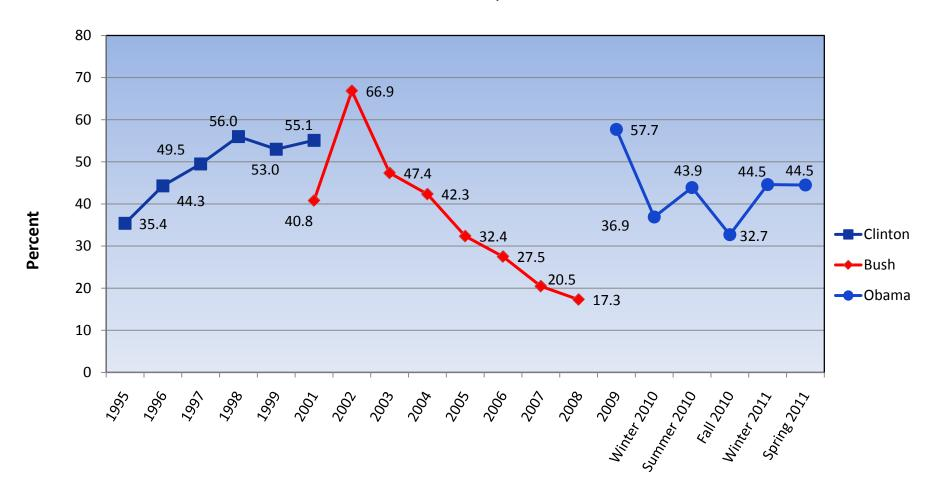
## Michigan Residents' Ratings of President Obama's Performance, Spring 2011



#### Percentage of Michigan Residents Rating President Obama's Performance as "Excellent" or "Good," 2009-2011



Percentage of Michigan Residents Rating U.S. President's Performance as "Excellent" or "Good," 1995-2011

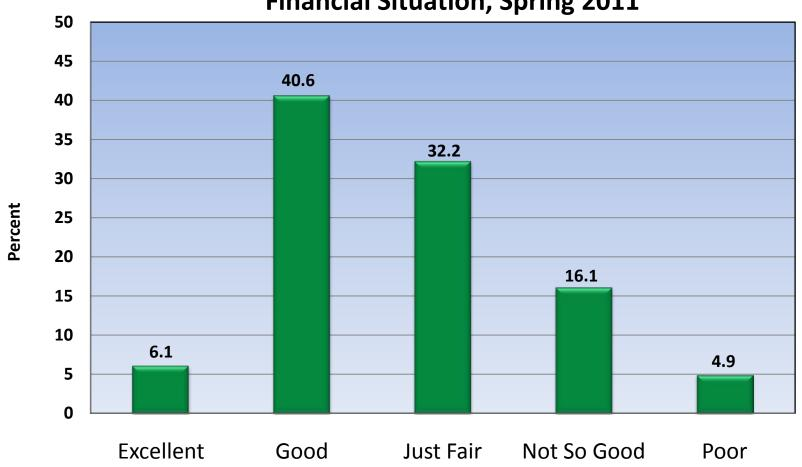


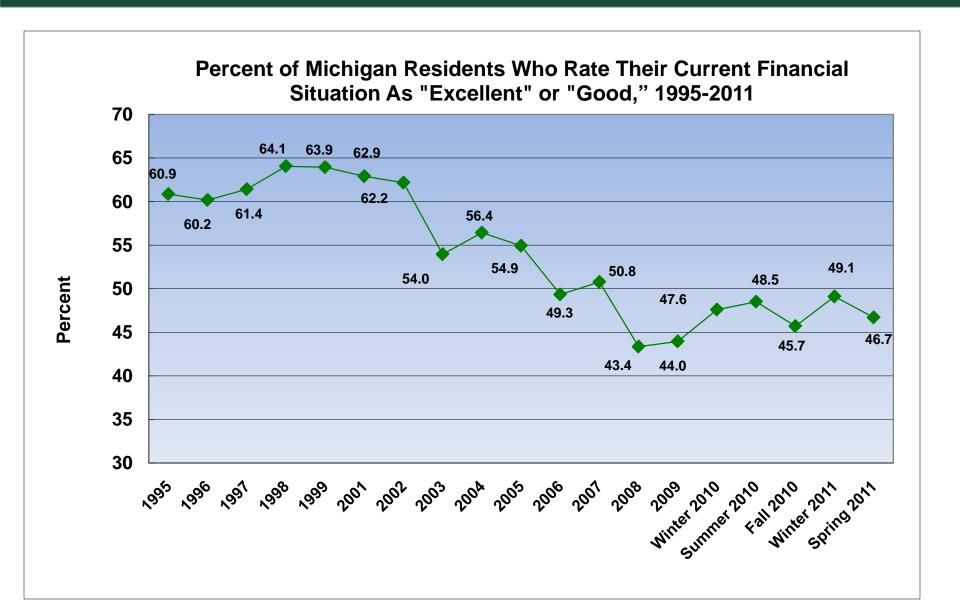
# After a long period of improvement, consumer confidence shows a significant downturn

In Winter 2011, assessments of the current financial situation were at their highest level since 2007.

But they fell back a bit in Spring 2011.

## Michigan Residents' Assessments of Their Current Financial Situation, Spring 2011

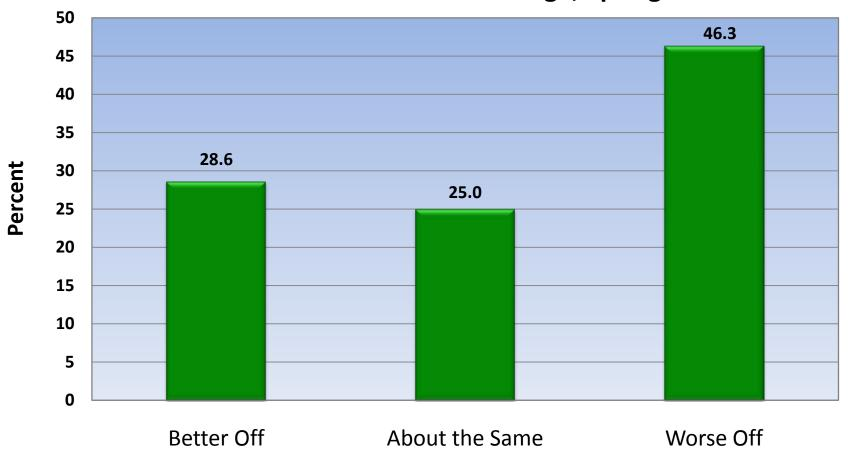




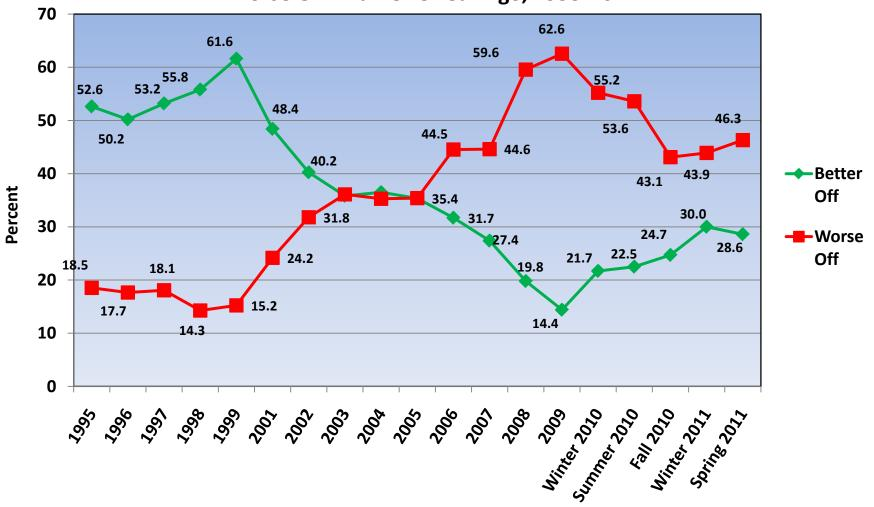
In Winter 2011, when asked whether they were better off or worse off than one year before, Michigan residents gave the highest ratings since 2006.

But these ratings also fell back slightly in Spring 2011.

## Michigan Residents' Beliefs About Whether They Are Better Off Than One Year Ago, Spring 2011



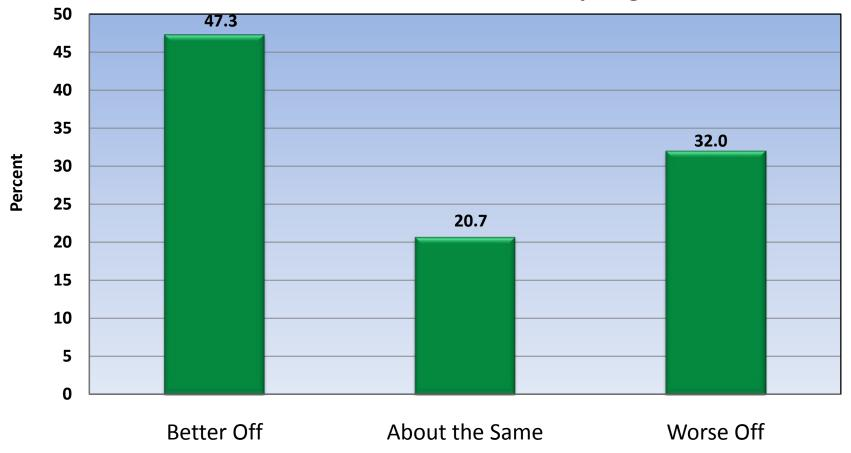
#### Michigan Residents' Beliefs About Whether They Are Better Off or Worse Off Than One Year Ago, 1995-2011



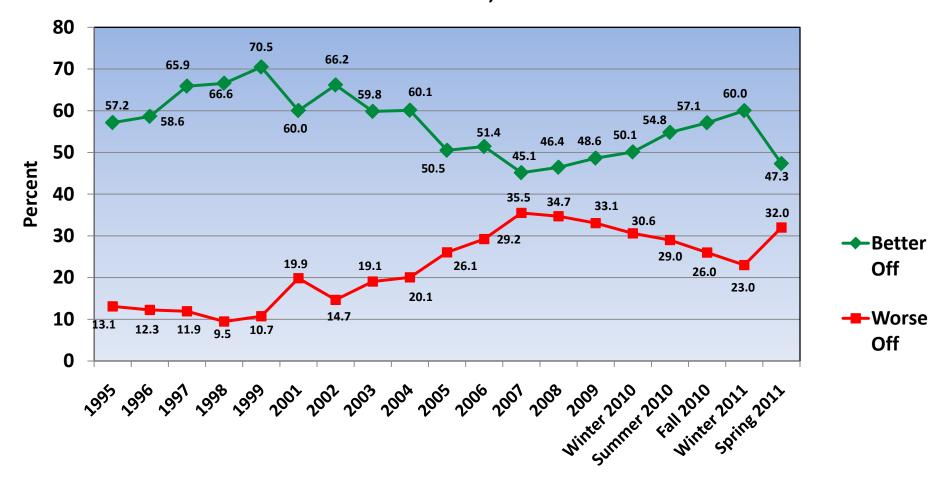
In Winter 2011, when asked whether they expect to be better off or worse off in one year, Michigan residents gave the highest ratings since 2004.

But these ratings worsened substantially in Spring 2011.

## Michigan Residents' Beliefs About Whether They Will Be Better Off One Year From Now, Spring 2011



#### Michigan Residents' Beliefs About Whether They Will Be Better Off One Year From Now, 1995-2011



## Regional Attitudes

# Views of Residents from Different Regions in Michigan

Ohama	State of Michigan	City of Detroit	Wayne, Oakland, <u>Macomb</u>	SEMCOG Region <sup>a</sup>	Grand Rapids <u>Area<sup>b</sup></u>	Lansing <u>Area<sup>c</sup></u>	Upper <u>Peninsula</u>
Obama "Excellent" or "Good"	44.5%	67.0%	54.3%	53.0%	29.8%	62.0%	30.2%
Snyder "Excellent" or "Good"	31.5%	29.0%	39.1%	38.7%	31.2%	22.0%	32.4%
Worse Off Than One Year Ago	46.3%	41.9%	47.1%	44.4%	25.2%	36.2%	72.2%

<sup>&</sup>lt;sup>a</sup> Livingston, Macomb, Monroe, Oakland, St. Clair, Washtenaw, and Wayne Counties

<sup>&</sup>lt;sup>b</sup> Allegan, Barry, Ionia, Kent, Montcalm, Muskegon, Newaygo, and Ottawa Counties

<sup>&</sup>lt;sup>c</sup> Clinton, Eaton, and Ingham Counties

# Attitudes by Race and Gender

#### Views of Michigan Residents By Race and Sex

-	State of Michigan	Women Men		<u>Whites</u>	<u>Blacks</u>
Obama "Excellent" or "Good"	44.5%	46.8%	42.4%	41.5%	88.7%
Snyder "Excellent" or "Good"	31.5%	32.9%	30.1%	31.8%	44.2%
Worse Off Than One Year Ago	46.3%	44.9%	47.7%	45.0%	41.4%

## **Attitudes by Political Party**

#### Views of Michigan Residents By Political Party

	State of Michigan	Republican	Independent	<u>Democrat</u>	<u>Other</u>
Obama "Excellent" or "Good	" 44.5%	8.3%	53.1%	73.3%	12.2%
Snyder "Excellent" or "Good	" 31.5%	65.9%	27.1%	14.6%	41.0%
Worse Off Than One Year Ago	46.3%	44.4%	52.0%	48.0%	36.5%

#### THANK YOU.



Institute for Public Policy and Social Research State of the State Survey